
## Y.FXE

## **Microfocus X-Ray Systems**



- Perfect images due to intelligent technology
- High resolution, even at high power output
- Constant dose due to TXI (True X-ray Intensity)
- Low operating costs

Y.FXE microfocus X-ray systems have been developed for the non-destructive testing of 2D and 3D materials. As a result of the modular construction and wide variety of options they offer, these high-performance 160 kV and 225 kV microfocus X-ray systems are perfectly suited for nearly any inspection task.

Using the "High-Power Target" feature, transmission tube heads can scan even weakly contrasting or strongly absorbent materials.

Directional tube heads perform brilliantly at simultaneous high power and resolution.


"TwinHead" tubes combine the advantages of both technologies – directional and transmission tube heads. They can easily be reconfigured from a transmission to a directional tube head by screwing them loose and shifting them.

The open system design guarantees a high degree of maintenance friendliness and an almost unlimited operational lifespan for the X-ray tubes. And in the process, unique TXI technology and automatic tube calibration provide for a system with long-term stability. Whether in X-ray rooms or YXLON radiation-shielded cabinets, Y.FXE forms the core of modern, productive and efficient inspection systems.

YXLON. X-ray technology at its best.











- 2 X-ray image of an electronic component
- 3 Optical image of a turbine blade
- 4 X-ray image of a turbine blade





Max. 80%, non-condensing

# Intelligent microfocus tube technology – the Feinfocus solution for high resolutions and brilliant details

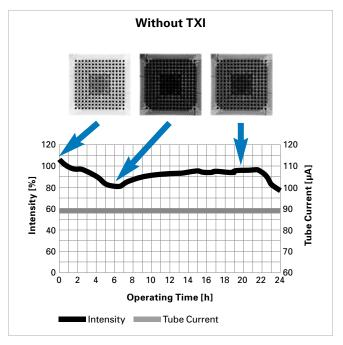
- Autofocus: automated optimization

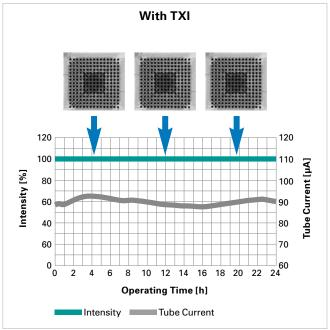
- Automatic centering, automatic setting of filament current

of tube resolution

FXE modules contain:		X-ray tube varieties		
	- Easy to operate microfocus tubes	Microfocus tube	Microfocus mode	
	- High-voltage generator	Multifocus tube	Nanofocus mode (transmission	
	- Vacuum system (pre-evacuating and		tube head only)	
	secondary high-vacuum pump)		Microfocus mode	
	<ul> <li>Control unit in control cabinet</li> </ul>		High-power mode	
	- FXE control software			
	- Cable and tubing set	Hardware options		
		Cable set	10 m, additional on request	
Details about the X-ray tube		X-ray tube options Transmission targets	High-Power Target	
X-ray tube		iransmission targets	High-resolution target	
	<ul> <li>TXI: True X-ray Intensity control for a high rate of long-term stability in</li> </ul>	Additional options	Standard collimator	
	radiation intensity		Supplementary cathode units	
	- Different, easily exchangeable			
	optional targets	<b>Environmental conditions</b>		
	<ul> <li>DLL for a remote tube control or integration into customer software</li> </ul>	Temperature	5° to 40° C	

**Relative humidity** 





#### True X-ray Intensity (TXI) control (see above)

- Immediate and continuous stability of X-ray intensity following autostart
- Long-lasting stability of X-ray intensity
- Constant image quality

#### YXLON microfocus X-ray systems offer a wide range of applications:

#### **Electronics applications**

- Soldering points on printed circuit boards (PCB)
- Ball grid arrays (BGA), integrated circuits (IC) and bonding wires
- Semiconductor packaging and interconnects
- Active and passive electronic modules
- Hybrid arrays
- Wafer-level chip scale packages (WLCSP)

#### Aviation and aeronautics applications

- Weld joints in conduits and air ducts
- Rotor and turbine blades
- Electronic components
- Small titanium and aluminium cast parts

#### **Automotive applications**

- Sensors, relays, fuses, coils
- Microsystems and encapsulated components
- Microelectromechanical systems (MEMS, MOEMS)
- Cables, cable conduits, plastics
- Aluminum cast parts

#### Computed tomography applications

- Testing of different materials such as plastic, ceramics, steel, lightweight metal
- Electronic components
- Cast parts
- Biological material
- Medical equipment
- Optical components



1 TwinHead tube

Туре	Transmission/ Directional	Mic foc Multit	us/ focus	TXI	Max. kV	Max. mA	Max. Tube Power	Max. Target Output	Min. FOD	Min. Focal Spot	Min. Detail Detecta- bility
		μ-focus	MFT*								
FXE-160.45	Directional head	•		•	160	1.0	160 W	100 W	6.75 mm	< 6 µm	< 3 µm
FXE-160.48	Directional head		•	•	160	3.0	320 W	280 W	6.75 mm	< 6 µm	< 3 µm
FXE-160.50	Transmission head	•		•	160	1.0	64 W	10 W	250 µm	< 4 µm	< 950 nm
FXE-160.51	Transmission head		•	•	160	1.0	64 W	10 W	250 µm	< 2 µm	< 500 nm
FXE-160.99	Transmission head	1	•	•	160	1.0	64 W	10 W**	250 µm	< 2 µm	< 500 nm
TwinHead	Directional head	-	•	•	160	3.0	320 W	280 W	6.75 mm	< 6 µm	< 3 µm
FXE-225.45	Directional head	•		•	225	1.0	225 W	100 W	6.75 mm	< 6 µm	< 3 µm
FXE-225.48	Directional head		•	•	225	3.0	320 W	280 W	6.75 mm	< 6 µm	< 3 µm
FXE-225.50	Transmission head	•		•	225	1.0	64 W	10 W	250 µm	< 4 µm	< 950 nm
FXE-225.51	Transmission head		•	•	225	1.0	64 W	10 W	250 µm	< 2 µm	< 500 nm
FXE-225.99	Transmission head	<b>1</b>	•	•	225	1.0	64 W	10 W**	250 µm	< 2 µm	< 500 nm
TwinHead	Directional head	-	•	•	225	3.0	320 W	280 W	6.75 mm	< 6 µm	< 3 µm

- \* MFT with 3 modes for transmission tube heads and 2 modes for directional tube heads
- \*\* 15 W with optional High-Power Target
- exchangeable

## **YXLON**

Technology with Passion

#### **COMET Technologies USA, Inc.**

• Akron
3400 Gilchrist Road
Akron, OH 44260-1221, USA
T: +1 330 798 4800
www.yxlon.com

• San Jose
San Jose Branch
2370 Bering Drive
San Jose, CA 95131, USA
T: +1 408 325 8770